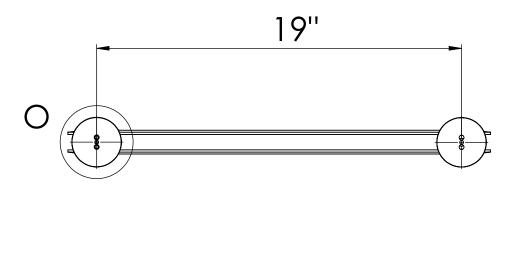
CH-90

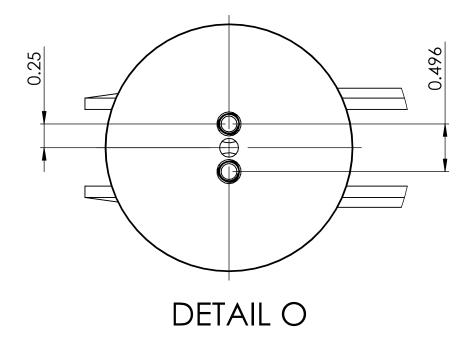


INSTALLATION INSTRUCTIONS

Step 1: Drill holes Ceiling to mount base plate.

Determine your desired location for installation and make a mark for the location of the base plate. Make 2 marks each side where mounting screws will be placed as shown below. Drill hole at each of the marks.





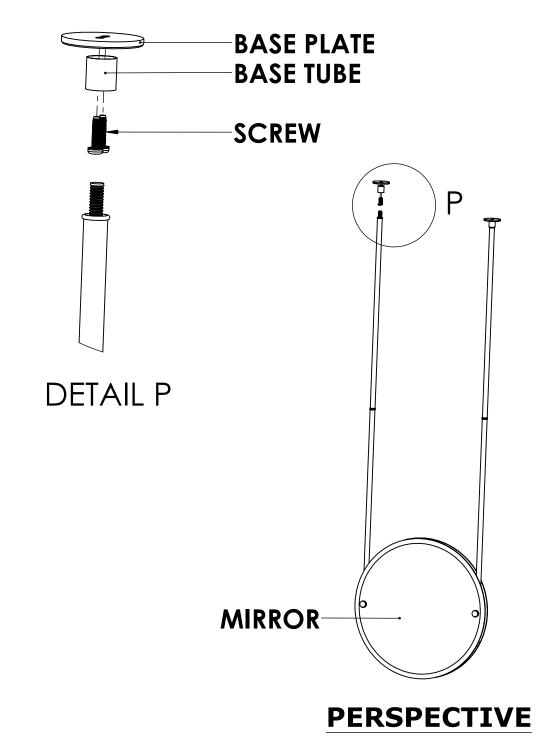
CH-90



INSTALLATION INSTRUCTIONS

Step 2: Attaching Base Plate to Ceiling

Loosen threaded rod. Then fasten base plate with screws provided to the ceiling.



No portion of this document or any artwork contained herein should reproduced in any way without the written conset of ALLIED BRASS INC.